2016-17 UMS LEARNING GUIDE

Jake Shimabukuro





Table of Contents

04 ATTEND 05

THE DETAILS

06

LEARN

- 07 Why?
- 09 Artist
- 11 Art Form
- 13 Performance

16

CONNECT

- 17 Being an Audience Member
- 20 Arts Online
- 22 Recommended Reading
- 26 Writing About Live Performance
- 29 About UMS
- 31 Credits and Sponsors

Jake Shimabukuro, ukulele

Wednesday, November 16 // 11 am Hill Auditorium




Attend

Coming to your E-mail Inbox!

Map and Driving Directions Logistical Details (drop-off/pick-up locations) Venue Information



The Details



VENUE ADDRESS

Hill Auditorium, 825 North University Avenue, Ann Arbor, MI 48109

EMERGENCY CONTACT NUMBER

734.764.2538

ARRIVAL TIME

Between 10:30-10:50am

TICKETS

We do not use paper tickets for School Day Performances. We hold school reservations at the door and seat groups upon arrival.

FOOD

No food or drinks (including school lunches) are allowed in the theater.

ACCESSIBILITY

We aim to maximize accessibility at our performances and below are details regarding this performance's points of accessibility. If you have further questions e-mail umsyouth@umich.edu or call 734.615.0122.

PARKING

There is handicapped parking very close to the Power Center on Fletcher Street and in the parking structure behind the Power Center on Palmer Drive. The first three levels of the Palmer Drive structure have 5 parking spots on each level next to each elevator. There are a total of 15 parking spaces in the garage.

WHEELCHAIR ACCESSIBILITY

Courtesy wheelchairs are available for audience members. Hill Auditorium is wheelchair accessible and has 12 seats for audience members with special needs.

BATHROOMS ADA

ADA compliant toilets are available in the green room (east corner) of the Hill Auditorium for both men and women.

ENTRY

The front doors are not powered; however, there will be an usher at that door opening it for all patrons. There is a ramp entrance on the west side of the auditorium.

Learn

Jake Shimabukuro, ukulele



Why?

UMS EDUCATION ARTISTIC STATEMENT



It is rare for a young musician to be compared to the likes of great musicians such as Miles Davis or Jimi Hendrix. It is even rarer to find an artist who has completely redefined how people view and play the ukulele by his early 30s. But Jake Shimabukuro has already accomplished this and more. Shimabukuro's life has always been centered on the ukulele. Encouraged by his mother (who also plays), he started playing at the age of four and became obsessed with it. Originally training and working within the realm of traditional Hawaiian music, Shimabukuro later became inspired by the sounds of rock and popular music.

The ukulele has a range of just two octaves and a limited menu of tone colors, seemingly limiting the musical possibilities available to players. Shimabukuro challenges this notion with dazzling technical and artistic virtuosity, using the ukulele's physical limits to fuel, rather than stifle, his creativity.

Shimabukuro has been a catalyst for the worldwide ukulele renaissance of the past several years. The ukulele's growing popularity is readily apparent: children and adults are picking up the instrument in huge numbers; ukulele clubs are popping up around the world; and YouTube is full of ukulele covers inspired by a new generation of artists led by Shimabukuro.

Shimabukuro is a rare combination of artistic renegade and musical ambassador. His passion for his instrument is equally evident when stretching technical boundaries as when he is teaching a roomful of children basic chords. We hope that Shimabukuro's captivating passion will inspire students at the School Day Performance to learn more about — and maybe even pick up — the ukulele.



ONLINE: CONNECTING TO THE PERFORMANCE

Listen to this **Spotify playlist**.

Artist

JAKE SHIMABUKURO: FIVE THINGS TO KNOW

01

The ukulele is a Polynesian version of the guitar that arrived in Hawaii via Portugal during the 19th century. Roughly translated, its name means "jumping flea," which may describe the player's dancing fingers. While mainly associated with Hawaiian music, the instrument is popular worldwide thanks to its charm and accessibility. Most ukuleles have four strings, but some (called "taropatch ukuleles") have six or eight strings, with the added strings tuned in unisons or octaves for extra resonance.

02

Jake became interested in playing the ukulele at the age of four. Inspired by his mother, he would constantly ask her to teach him to play. One day she sat him on the floor and taught him how to strum and play his first chord. He immediately fell in love with playing and from that day on all he wanted to do was play the ukulele.

03

Jake Shimabukuro hit international music scene after his cover of The Beatles' "While My Guitar Gently Weeps" was uploaded to YouTube without his knowledge in 2006. At the time he did not know what YouTube was, and his name was not even on the video. It soon became one of the site's first truly viral videos and has been viewed more than 13 million times to date.

04

Jake Shimabukuro has collaborated with a wide range of artists including Yo-Yo Ma, Jimmy Buffett, Bette Midler, Cyndi Lauper, Ziggy Marley, and Bela Fleck and the Flecktones. He has topped Billboard's World Music Chart on numerous occasions and has even played for Queen Elizabeth II at the Royal Variety Performance in Blackpool, England.

05

Shimabukuro is the creator of the Four Strings Foundation, which is dedicated to the promotion of music education in US public schools. The foundation's mission is to encourage passion, expression, community, and happiness through music. He also travels to schools around the globe spreading positive messages to young people to live drug free and to find their passion. Visit fourstringsfoundation.org for more information.

Artist

ONLINE: GETTING TO KNOW JAKE SHIMABUKURO

Go behind the scenes of Shimabukuro's tour in this video.

Follow Jake on Twitter at <a>@JakeShimabukuro
Or visit his website at <a>jakeshimabukuro.com

Art Form

ARRANGEMENT, TRANSCRIPTION, AND COMPOSITION



Shimabukuro draws material from a variety of sources, and is a master of three different but linked ways of generating music: composition, arrangement, and transcription.

ARRANGEMENT

A musician creates an arrangement (also called a "cover") as a way of bringing new flavors to a previously composed piece. Arrangements typically retain some of the original composition's rhythmic, harmonic, and melodic frameworks, but use different instruments and unique musical concepts to create a fresh interpretation.

TRANSCRIPTION

A transcription is a type of arrangement intended to be extremely faithful to the original work. Transcriptions typically involve a piece changing instrumentation, being notated in a new key, or, in the case of folk music or improvised solos, being written down for the first time. Transcriptions still bring new ideas to a previously composed piece, but with less freedom than arrangement or composition.

COMPOSITION

Composition is the creation of brand new musical material. While no artist can be free of outside artistic influence, composers seek to generate music that is completely unique.

Art Form

ONLINE: ARRANGEMENT, TRANSCRIPTION, COMPOSITION

A lot of those are just songs that I really love. I'd sit at home and work out how to play some of them on the ukulele. A lot of it is for my own curiosity. I always wondered, 'Man, what would "Bohemian Rhapsody" sound like on a ukulele?' And then it's my stubborn nature not to give up until I'd figured out how to do it.

JAKE SHIMABUKURO

ARRANGEMENT:

In arranging Queen's "Bohemian Rhapsody," Shimabukuro faced the challenge of reducing a song written for four people (and recorded on more than 100 separate tracks) for the tiny ukulele. But even the most complex music is no match for Shimabukuro's virtuosity, as delivered in this TED Talk/performance.

TRANSCRIPTION:

In this <u>video</u>, Shimabukuro plays a transcription of Bach's Invention No. 4 in d minor and speaks about the challenges and rewards of playing Bach on ukulele.

COMPOSITION:

Jake Shimabukuro performs his own composition <u>"143 (Kelly's Song)."</u>

Performance


JAKE SHIMABUKURO, UKULELE

There's something about the ukulele that just makes you smile. It makes you let your guard down. It brings out the child in all of us.

JAKE SHIMABUKURO



Performance



Jake Shimabukuro

Jake Shimabukuro, ukulele Wednesday, November 16 // 11 am Hill Auditorium

Returning to UMS after his wildly popular 2014 School Day Performance, Jake Shimabukuro combines the qualities of a long line of virtuoso ukulele players with modern rock musicians to create a sound that's uniquely his own but still firmly grounded in Hawaiian tradition. He has redefined the ukulele, incorporating elements of thoughtful, sophisticated arrangements with spontaneous improvised passages. In addition to traditional ukulele material, his singular approach combines elements of jazz, blues, funk, rock, bluegrass, classical, swing, and flamenco.

Performance

ONLINE: JAKE SHIMABUKURO

To learn more about the ukulele, check out UMS's infographic on the history of the instrument.

Connect

Being an Audience Member
Arts Online
Recommended Reading
Writing about Live Performance
About UMS



Being an audience member

WATCHING AND LISTENING

When preparing to attend a live performing arts event, we hope you will think about the concepts of concert conduct and manners. This is not just about saying "please" and "thank you;" rather, it's like an unspoken agreement you have with everyone else in the performance space, to be thoughtful and considerate in what you do so that everyone can fully engage with the unique and exciting live performance experience. Here's what we mean:

YOUR SURROUNDINGS

- Concert halls and performing arts venues are some of the most grand and beautiful buildings you might ever visit, so be sure to look around while you follow an usher to your group's seats or once you are in your seat.
- UMS Ushers will be stationed throughout the building and are identifiable by their big name badges. They are there to help you be as comfortable as possible and if you have a question (about the performance, about where to go, or about what something is), please ask them, and don't feel shy, embarrassed, or hesitant in doing so.

SHARING THE PERFORMANCE HALL WITH OTHER AUDIENCE MEMBERS

- Consider whether any talking you do during the performance will prevent your seat neighbors or other audience members from hearing. Often in large rock concerts or movie theaters, the sound is turned up so loud that you can talk and not disturb anyone's listening experience. However, in other concerts and live theater experiences, the sound is unamplified (or just quiet), and the smallest noise could cause your seat neighbor to miss an important line of dialogue or musical phrase. Lights (from a cell phone or music player, for instance) and movements (body wiggling or shaking) may also distract your neighbors' attention away from the stage, again, causing them to miss important action...and there's no instant replay in live performance!
- At a performance, you are sharing a small physical space with other audience members. So, consider whether you are sharing — the arm rest

- and the leg room, for instance in such a way that both you and your neighbors are comfortable.
- As an audience member, you are also part of the performance. Any enthusiasm you might have for the performance may help the performers perform better. So, if you like what you are seeing, make sure they know it! Maybe clap, hoot and holler, or stand up and cheer. However, when expressing your own personal enjoyment of the performance, consider whether your fellow audience members will be able to see or hear what's happening on stage or whether they will miss something because of the sound and movement you are making. Given this consideration, it's often best to wait until a pause in the performance (a pause of sound, movement, or energy) or to wait until the performer(s) bow to the audience to share your enthusiasm with them.
- Out of respect for the performer(s), if you do not like some part of the performance, please do not boo or shout anything derogatory. Remember, a lot of hard work went in to creating the performance you are watching and it takes great courage for the performer to share his or her art with you.

SHARE YOUR EXPERIENCE WITH OTHERS

• An important part of any performing arts experience is sharing it with others. This can include whispering to your seat neighbor during the performance, talking to your friends about what you liked and didn't like on the bus back to school, or telling your family about the performance when you get home.

Special thanks to Emily Barkakati for her role in developing this resource.

We share the following "Rules and Tools" to help audience members at UMS School Day Performances connect with the performance and environment around them. As a general suggestion, we encourage audience members to **Notice**, **Feel**, and **Interpret**.

If something is boring after two minutes, try it for four. If still boring, then eight. Then sixteen. Then thirty-two. Eventually one discovers that it is not boring at all.

JOHN CAGE, COMPOSER

(Renowned composer John Cage is simply saying sometimes it takes a little longer than expected to find a point of personal interest in a performance, so don't give up the search too quick.)

1. BE PRESENT.

Being bored means you're not engaging. In the performance, you might feel any of the following:

happy	sorrow	pain	horror
inspiration	confused	pride	content
joy	sad	beauty	enlightened

The beauty of live performance is the connection between the audience and artist and the energy they share and pass between each other. Have you ever given a presentation and spoken better because people in the room were smiling at you? You have an ability to affect the performance as an audience member and we encourage you to use it during the performance.

2. INTERPRET: YOU CAN CHOOSE WHAT IT MEANS.

Sometimes an artist will share what the performance is supposed to mean or share the performance's story. Sometimes there won't be a story or any meaning beyond creating movement or sound. Either way, feel empowered choosing what the performance means to you or imagine your own story...you can change your mind at any point too.

3. CHECK YOUR OWN EMOTIONS & FEELINGS.

Ask yourself: How am I feeling? Am I tired, sore, in a bad mood, sad, upset, sick, etc.? These feelings and emotions can affect how you perceive the performance. Be open to letting the performance improve your condition or make you think differently or more deeply about your condition.

Being an audience member

QUESTIONS

The following questions are used during TalkOut* and can help audience members connect with or reflect on a performance:

- How does this performance relate to where I live?
- · What does this performance remind me of?
- What moment in the performance will I remember?
- · What question will I ask my teacher back at school?

ELEMENTS

At any point during a performance, you should feel empowered to notice or focus on any element of the performance — on stage or off stage.

SPACE:

venue/building, stage, distance between objects

LIGHTING:

location of light, use of darkness, color of light, movement of light, light in the audience

SOUND:

sound created by voices or movements of performers or audience members, the location of sound (behind the audience or off stage), use of musical instruments or recorded music

MOVEMENT:

movement of performers, images, objects, or audience members; speed, size, or shape of movements

PEOPLE:

performers or audience members, the number of people, type and amount of clothing on people, facial or emotional expressions of people

CONNECTING TO OTHER ART FORMS



Herbert Harvey (British, 1883-1928) The Troubadour drypoint on paper Gift of Carl Fredric Clarke, 1949/1.67

A troubadour was a composer and performer of poetry during the Medieval period. The texts of troubadour songs deal mainly with themes of chivalry and love. Most were metaphysical, intellectual, and formulaic but many were humorous. You will find the same combination sophisticated and spontaneous in the performance of Jake Shimabukuro.

The artwork was provided by the University of Michigan Museum of Art to connect to the 2016-17 UMS School Day Performance series. UMMA has a long tradition of service to K-12 students and educators of southeast Michigan. This work is currently on exhibition in the museum. For more information about the University of Michigan Museum of Art and their programs for youth, teens, teachers and schools, visit the UMMA website.

^{*}For more information about TalkOut, visit http://bit.ly/18rzBzh.

Arts Online: Explore and Discover

SEARCH LIKE A DETECTIVE

Consider the following suggestions and ideas when searching for information online.

TRIANGULATE AND FORM OPINIONS SLOWLY

When looking for information online:

- O1 SEARCH, SEARCH AGAIN, AND THEN SEARCH
- O2 THEN COMPARE INFORMATION FROM YOUR SEARCHES
- O3 THEN SEARCH ONE MORE TIME BASED ON WHAT YOU'VE DISCOVERED IN YOUR COMPARISON

SEEK OUT IDENTIFIABLE SOURCES

Reputable articles, journals, or magazines should cite an author whose identity can be verified and cite a list of sources, either throughout the piece or in a bibliography.

CHECK THE DATE

Consider whether the content is old or outdated. Has the site been maintained?

LOOK FOR BIAS

Is the site or its author's objective to sell you something?
Is the site's content overly positive or negative?
Does the site's content lean toward only one viewpoint?
Does the site's content clearly omit facts?
If your answer to any of these questions is yes, then the site might not represent a reliable information source.

BEWARE

Sites with an abundance of advertising, especially ads that look cheap, are neon and blinking, or constantly pop up on the screen.

Sites with grammar, spelling, and formatting errors.

Note: Good looking sites don't necessarily have fair, unbiased, or accurate information (for instance, sites for political candidates are often beautiful, but contain information that ONLY portrays their candidate positively).

Arts Online: Explore and Discover

SITES WE SUGGEST

GO TO THE SOURCE

If searching for information about an artist or organization, first try visiting their homepage where they are likely to post information, links, and media they approve.

For instance:

Wynton Marsalis - <u>WyntonMarsalis.org</u>
Hubbard Street Dance Chicago - <u>HubbardStreetDance.com</u>
UMS - <u>UMS.org</u>

RELIABLE SITES (GENERALLY):

.EDU

educational institutions

.GOV

government (particularly good for statistics and reports)

.ORG

organizations (though, only those without a political bias or advocacy agenda)

SEARCHING FOR VIDEO





You will find the best videos online when you search for ones posted by the artist or posted by the "generally reliable" sites having the characteristics detailed in this document. Avoid bootleg videos posted by random individuals with no relationship to the artist, as the video might not be representative of the artist's work.

LESSON PLAN SOURCES

The following sites have a variety of standards-based lesson plans for teachers and interactive learning resources for families that celebrate an art form, connect the arts to the full range of non-arts subjects, or offer cultural context for the global arts.

ARTSEDGE PBS

<u>ArtsEdge.org</u> <u>pbslearningmedia.org</u>

NATIONAL GEOGRAPHIC

EDSITEMENT

<u>education.nationalgeographic.com</u> <u>edsitement.neh.gov</u>

THREE 'GO TO' SITES

The following sites are consistently good and reliable sources of information about arts and culture.

THE NEW YORK TIMES THE GUARDIAN nytimes.com theguardian.com

NATIONAL PUBLIC RADIO (NPR)

npr.org

VISIT UMS

Let us do the work for you! Visit our sites <u>ums.org</u> and <u>umslobby.org</u> for great and engaging videos, blog posts, photos, and web links about artists and art forms.

Recommended Reading

The following listing of literature for teens and youth was developed by the Ann Arbor District Library to connect to the 2016-17 UMS School Day Performance Series. All titles are in circulation at the library. For more information about the Ann Arbor District Library and their programs for youth, teens, teachers and schools, visit <u>aadl.org</u>.

DORRANCE DANCE

What the Eye Hears: A History of Tap Dancing, by Brian Seibert Seibert presents an in-depth approach to the history of tap dancing as well as detailed descriptions of various styles.

Tap Dancing in America: A Cultural History, by Constance Valis Hill Discover the historical context and culture surrounding tap dance throughout the last century, divided into decades.

$\textbf{\textit{Tap Dance History: From Vaudeville to Film}} \; (\texttt{DVD})$

Watch clips of accomplished tap dance performers from the 1930s and 1940s.

JAKE SHIMABUKURO

The Ukulele: A Visual History, by Jim Beloff

This unique text offers a history of the ukulele, how it has entered popular culture, and a resource guide for learning the instrument.

$\textbf{\textit{Jake Shimabukuro: Life on Four Strings}} \; (\texttt{DVD})$

Follow Shimabukuro on his musical tours and see his hometown in Hawaii.

Island World: A History of Hawai'i and the United States, by Gary Y. Okihiro Okihiro depicts an eclectic cultural history of Hawai'i and its history of interaction with the United States.

PING CHONG + COMPANY: BEYOND SACRED, VOICES OF MUSLIM IDENTITY

Voices of American Muslims, by Linda Brandi Cateura Cateura interviews 23 Muslim Americans from all walks of life about their experiences after 9/11.

Muslims in America: A Short History, by Edward Curtis
Professor Edward Curtis presents a detailed history of Islam in America
and follows the progression of the religion before and after 9/11.

New Muslim Cool (DVD)

In this award-winning documentary, Hamza Pérez, a Puerto Rican Muslim rapper, discusses how he found his religion, the stereotypes his family encounters, and how he strives to keep his loved ones safe.

TEENS

Recommended Reading

Continued.

DAKHABRAKHA

Taking Punk to the Masses: From Nowhere to Nevermind,

by Experience Music Project

Encounter the cultural basis for the development of grunge and punk as illustrated by the Experience Music Project in Seattle.

Punk: Attitude (DVD)

Watch live concert footage and musician interviews as an introduction to punk rock.

We Got the Neutron Bomb: The Untold Story of L.A. Punk, by Marc Spitz Enter the pop culture scene of the 1970's and 80's to discover prominent musicians and attitudes leading to the emergence of punk.

A FAR CRY WITH ROOMFUL OF TEETH

Vocal Technique: A Guide to Finding Your Real Voice, by Dena Murray Expand your singing abilities with practical tips and techniques for improvement.

Stand Up Straight and Sing!, by Jessye Norman

Famous opera singer Jessye Norman reflects on African-American history as well as her own life experiences that led to her success.

Speak the Music: Robert Mann and the Mysteries of Chamber Music (DVD) Robert Mann, founder of the eminent Julliard String Quartet, reveals the struggles and triumphs of working in a musical group.

Recommended Reading

DORRANCE DANCE

Tommy Can't Stop, by Tim Federle

Tim Federle, author of *Better Nate than Ever*, shares the story of energetic Tommy, who finally discovers tap dance as his favorite activity.

Modern Dance, by Andrew Solway

This educational book introduces basic concepts of modern dance and how it was strongly influenced by Stravinsky's *Rite of Spring*.

My Story, My Dance: Robert Battle's Journey to Alvin Ailey,

by Lesa Cline-Ransome

Follow the life story of Robert Battle, who overcame the odds to become a renowned dancer, choreographer, and artistic director of the Alvin Ailey American Dance Theater.

JAKE SHIMABUKURO

Ukulele Hayley, by Judy Cox

When the school board decides to stop funding the music program, Hayley decides to join together with her band friends to keep it afloat.

Roots and Blues: A Celebration, by Arnold Adoff

Read about the blues style and its reflection of American history through powerful poetry and paintings.

Musical Instruments, by Ade Deane-Pratt (How Things Work Series) This hands-on book introduces main instrument families with a "How does it work?" section for each group and provides instructions for making your own instruments with household objects.

PING CHONG + COMPANY: BEYOND SACRED, VOICES OF MUSLIM IDENTITY

Art Around Us, by WorldBook

Explore various modes of theater as well as other art forms with cultural histories and activities to try.

New York, New York! The Big Apple from A to Z, by Laura Krauss Melmed Travel to New York City from your chair with intricate illustrations of famous landmarks accompanied by fun historical details.

Just a Drop of Water, by Kerry O'Malley Cerra

Sam and Jake join the rest of the country in shock at the attacks on September 11, 2001, but when Sam's family is targeted with racist slurs, Jake must determine his loyalties.

YOUTH

Recommended Reading

Continued.

DAKHABRAKHA

Ukraine, by Deborah Kent

Explore an overview of the culture, people, and history of Ukraine.

The Kids' Multicultural Art Book: Art & Craft Experiences from Around the

World, by Alexandra M. Terzian

Create works of art representing cultures from around the world.

What is Punk?, by Eric Morse

Discover the revolutionary musical artists' representative of the punk genre as well as a brief history of the genre's roots with fun clay illustrations and rhyming text.

A FAR CRY WITH ROOMFUL OF TEETH

Show Me a Story: 40 Craft Projects and Activities to Spark Children's Storytelling, by Emily K. Neuburger

Make playful crafts and try fun activities that encourage storytelling at all ages.

The Story of the Orchestra: Listen While You Learn about the Instruments, the Music, and the Composers Who Wrote the Music, by Robert Levine Levine presents mini-biographies of prominent classical composers as well as illustrated pages on each of the orchestra instruments.

Sing!, by Joe Raposo

Sing along to this illustrated version of the song popularized by the television show "Sesame Street."

Writing about Live Performance

The following writing exercises were developed by 826michigan, a non-profit organization dedicated to supporting students ages 6 to 18 with their creative and expository writing skills, and to helping teachers inspire their students to write. For more information about 826michigan and its free programs for students, visit 826michigan.org.

A LETTER TO PERFORMERS

Primary Audience: Elementary School Students

BEFORE THE PERFORMANCE

Before you attend the performance, make a list of what you already know about the following things:

- 1. Live Performances
- 2. The Art Form
- 3. The Artist(s)
- 4. Origin of the Art Form or Artist(s)

DURING THE PERFORMANCE

To help you organize your observations during the performance, consider the following:

I Notice...

I Feel...

I Wonder...

Once the performance is done, write down your notes as soon as possible (either on the bus or back in the classroom) to help you remember your observations of the performance.

AFTER THE PERFORMANCE

Use your observations to help you write a letter to the performer(s). Remember, these artists are real people who want to know what audiences think about their work. This letter is your opportunity to share your impressions with the people who created the art you just experienced.

When starting your letter, be sure to use a greeting like "Dear [performer's name]." Next, be sure to tell the performer(s) where and when you saw them. Every live performance is different, so it will help them to know which show you are talking about. Then you can use the notes you took about the performance to share your experience with the performer(s). At the end of your letter, be sure to include any other information—about yourself or the performance you saw—that you think the performer(s) would like to know. To finish the letter, include a closing like "Your fan" or "Thank you!" and then sign your name. Your teacher or parent can help you find the best way to get your letter to the performer!

Writing about Live Performance

TWO THUMBS UP: WRITING A REVIEW FOR PUBLICATION

Primary Audience: Middle and High School Students

BEFORE THE PERFORMANCE

Imagine your local newspaper has asked you to write a review of the event you are going to see: this will be your opportunity to write an argument about your opinions and explain your reasoning. Reviewers attempt to sort through the feelings they're already having in advance of a performance not to put those feelings aside, but rather so that they are aware of what effect pre-performance opinions may have on the review.

Before the performance begins, answer the following questions:

- · What expectations do I have for the performance?
- Do I already have an opinion about what I will experience at the performance? (Additionally, consider the some of the Questions and Elements outlined in the
- "Being an Audience Member" section of this guide.)

DURING THE PERFORMANCE

During the performance, take mental notes about the performance—the key is making a little note of something of interest while being aware of the entirety of the performance. As soon possible after the performance ends, write down (using whatever paper or electronic device is handy) thoughts and words that come to mind related to the performance.

Things to consider:

- · What is striking to me?
- Is it vastly different from what I thought it would be?
- Has the venue transformed into something else during the performance? How?
- Are there images or ideas popping into my head? What are they?
- Is there something about the performance I may remember forever? What made it so?
- Is the audience guiet and drawn in to what is happening? Are they loud? Are they interacting directly with the performers? Are the performers directly interacting with the audience?

AFTER THE PERFORMANCE

After the performance has concluded—back in class, riding home on the bus, or back at home—think back on what you just saw; it's like looking at the performance in a rear-view mirror. Take the list of words and thoughts you wrote and compare it with the words you wrote beforehand. Now, remove all the words that came up twice. These words, the most obvious ones that come to mind, are off limits (you can use synonyms), but the remainders will help you remember how you felt about the performance. Take these less obvious words and expand upon them. In the first draft of your review get all of your ideas down on paper. Make sure to include your thoughts on the performance and how they may have changed, stayed the same, or morphed into new feelings. Discuss any preconceptions you may have had and how they changed or stayed the same after viewing the performance.

When you're ready to work on your second draft, read back through your writing and try to identify the main idea of your review—what themes keep coming up? What is the tone? What do you ultimately feel about the performance? Use that main idea to come up with a hook (a bold, attentiongetting statement to set the review in motion and give your readers a sense of what's to come).

Things to consider:

Remember – this review will take a stance on the performance based on the ways you've interpreted the elements you considered before, during, and after the show. Your teacher, parents, or friends (or a broader audience if you're writing for a newspaper) are very interested in your thoughts about the performance, and you can pretend they're on the fence about it—try and persuade them over to your side with your views about the performance. Don't be afraid to make strong statements—just be sure you can back up your argument with evidence you collected throughout the performance! A cold, play-by-play of exactly what happened isn't fun to read, and it doesn't let the readers, who likely didn't get to see the same performance that you did, use their imaginations to tell the story and fill in some (but not all) of the blanks.

Writing about Live Performance

THE SUN IS RED NOISE: POETRY ABOUT PERFORMANCE

Primary audience: Elementary, Middle, High School Students

In white pleated trousers, peering through green sunshades, looking for the way the sun is red noise, how locusts hiss to replicate the sun.

-Elizabeth Alexander, from "Stravinsky in LA"

The poem excerpted above and "Museum Piece," the poem by Richard Wilbur at the beginning of this guide are examples of ekphrastic poetry. Ekphrastic poetry is written in response to a piece of art, theatrical performance, writing, or music. The poem can be written about art, from the point of view of a character or the artist, or about the experience of viewing/hearing the art.

BEFORE THE PERFORMANCE

- •Think about the way you describe the music that you like to a friend. How would you describe your favorite song to someone who had never heard it?
- · How about to someone who could not hear?
- List the tools in your poetry toolbox (description, simile, metaphor, and imagery) that will help you describe the art in new ways.

DURING THE PERFORMANCE

Keep a record of:

- Words and phrases that come to mind in response to performance.
- Feelings you had about the art, the stage, the audience, the event.
- Images (like colors, ideas, memories, smells) that came to mind while you were listening to the music.
- ·Songs/images/ideas repeated throughout the performance.

AFTER THE PERFORMANCE

Younger students:

Pick one thing that you heard or saw in the performance and try to describe it in a new way to someone who wasn't at the performance. Use all five senses in your descriptions. Even if you didn't smell something, what do you imagine the art could smell like?

Older students:

- For five minutes straight (time can be adapted based on age group), write down everything you can remember about the performance you attended. Every detail that comes to mind is an important one.
- Take at least three things that you remember and create an image around each of them with using some of the tools in your poetry toolbox.
- •Use one (or all) of these three images to start your poem about the performance. If it made you feel a certain way (happy, angry, afraid, alone, joyful), use words and images that match that mood to start What kinds of words and images would you use to write a joyful poem? A lonely one?
- Can you use repetition in the poem in the same way it was used in the music you heard? If you saw a play, can you use language that reflects what you heard?
- Imagine you are the artist who created/composed the work of art on the day you were inspired to create it. What did you see, hear, smell, taste, touch, experience? Write a poem that takes us through that day, using the images you've crafted already.

Special thanks to **Catherine Calabro**, **Erin Mernoff**, **Jeremy Peters**, **David Riva**, and **Kati Shanks** for their roles in developing this resource.

About UMS



UMS EDUCATION AND COMMUNITY ENGAGEMENT DEPARTMENT

STAFF

KEN FISCHER

UMS President

JIM LEIJA

Director

SHANNON K. FITZSIMONS MOEN

Campus Engagement Specialist

TERRI PARK

Education Coordinator

MARY ROEDER

Manager of Community Engagement

GRACE BYDALEK

Intern

SEAN MEYERS


Intern



One of the oldest performing arts presenters in the country, UMS is committed to connecting audiences with performing artists from around the world in uncommon and engaging experiences. With a program steeped in music, dance, and theater, UMS contributes to a vibrant cultural community by presenting approximately 60-75 performances and over 100 free educational activities each season. UMS also commissions new work, sponsors artist residencies, and organizes collaborative projects with local, national, and international partners.

Learning is core to UMS's mission, and it is our joy to provide creative learning experiences for our entire community. Each season, we offer a fun and fascinating lineup of workshops, artist Q&As, conversations, and interactive experiences to draw you in and out of your comfort zone, connect you to interesting people and unexpected ideas, and bring you closer to the heart of the artistic experience. We exist to create a spark in people, young and old alike, exposing them to things they haven't seen before, and leaving them with a lifelong passion for creativity and the performing arts.







Dorrance Dance

Thursday, October 20 // 11 am

Jake Shimabukuro

Wednesday, November 16 // 11 am

Beyond Sacred: Voices of Muslim Identity
Ping Chong + Company

Friday, February 17 // 11 am

DakhaBrakha

Wednesday, March 29 // 11 am

A Far Cry with Roomful of Teeth

Wednesday, April 12 // 11 am

Thank You!

CREDITS AND SPONSORS

WRITTEN & RESEARCHED BY

Terri Park

EDITED BY

Terri Park


ADDITIONAL INFORMATION PROVIDED BY

Pamela Reister (UMMA) and Kayla Coughlin (Ann Arbor District Library)



UMS YOUTH EDUCATION PROGRAM SUPPORTERS: (\$5,000 OR MORE)

Reflects donations to UMS education programs recognized at \$5,000 or more, made between July 1, 2015 and May 1, 2016



The Andrew W. Mellon Foundation

University of Michigan

Anonymous

Arts Midwest Touring Fund

Community Foundation for Southeast Michigan

Jim and Patsy Donahey

DTE Energy Foundation

David and Jo-Anna Featherman

Maxine and Stuart Frankel Foundation

Eugene and Emily Grant Family Foundation

David and Phyllis Herzig Endowment Fund

Richard and Lillian Ives Endowment Fund

Mardi Gras Fund

Michigan Council for Arts and Cultural Affairs

Miller, Canfield, Paddock and Stone, P.L.C.

THE MOSAIC FOUNDATION (of R. & P. Heydon)

National Endowment for the Arts

New England Foundation for the Arts

Quincy and Rob Northrup

PNC Foundation

Mary R. Romig-deYoung Music Appreciation Fund

Prudence and Amnon Rosenthal K-12 Education

Endowment Fund

Stout Systems

Toyota

UMS Ambassadors

University of Michigan Credit Union

